# COOP Compact Offline Filter

Our smallest unit yet, the Compact Offline Filter is able to fit where no other filtration equipment can. Ideal for smaller systems, or where a larger offline system wouldn't fit, can be permanently installed or portable.

Typical applications include gear boxes, plastic injection molding machines, and vacuum pumps, to name a few. Choose between a variety of motors, wands, hoses, and portable cart options. Paired with our unique VTM elements, this unit can remove particulate, water, and varnish all with one filter.



hyprofiltration.com/







#### Small size, huge results.

The vertical design allows the installation of equipment with limited space compared to filter panels or other offline filtration equipment. At only 8.5" depth, 8" wide, and 27.75" tall, the COF can be installed on almost any piece of industrial or mobile equipment.





#### High viscosity performance.

The custom-designed gerotor pump was specifically designed to allow for a higher viscosity range than competing units. The COF can pump up to a 2,200 cSt fluid, equivalent to an ISO 460 oil at room temperature. This increasing the range of applications that are suitable without adding bulky heater options.

#### Wide range of media options.

Choose between a variety of media options from our G8 dualglass (M), G8 dualglass + water-absorbing (A), or VTM media. VTM710 media is the ideal filter media choice to pair with the COF to remove particulate, water, and varnish. Our G8 dualglass media is another excellent option. Rated at an industry-leading Beta 4000 value, G8 dualglass media was developed using our proprietary Dynamic Filter Efficiency (DFE) test standard. Rest assured, our filter medias deliver cleanliness in the real world, whichever option you choose.




### Easy filter element servicing.

Only 1.5" of clearance is required for element servicing since the bowl and filter are removed as a single piece. The element snaps into the bowl and is automatically seated to the pump as the bowl is installed. A bowl drain comes standard as well as a hex nut for easy removal and installation. The required torque is listed on the bowl for easy reference during servicing.



The HP482 filter elements used in the COF utilize a reverse flow element with a bypass valve integrated into the closed end cap. The raised bypass design keeps dirt in the bottom end cap during bypass and element servicing. Every time an element is changed, a new bypass is installed eliminating bypass valve fatigue and leakage over time.





#### Dedicated to reliability.

Don't let dirty oil get you down. Clean oil is essential to the long-term reliability of all equipment. At Hy-Pro we are dedicated to the removal of all forms of oil contamination from dirt to water and even varnish and sludge removal. Extend the life of your oils as well as high pressure, return, and pilot filter elements with an easy to service, compact off-line filter.

COF Quick Guide COF1512S-FW-Y\*\* model shown Stainless Steel hose wands (optional) -----Portable cart (optional) -----Suction and return hoses (optional) Custom designed gerotor pump -----Restriction indicator (optional) Upstream sample port Bowl/cartridge design with HP482RNL11

## Filter Sizing Guidelines

#### Filter Sizing Guidelines and Viscosity Conversion

Effective filter sizing requires consideration of flow rate, viscosity (operating and cold start), fluid type and degree of filtration. When properly sized, bypass during cold start can be avoided/minimized and optimum element efficiency and life achieved. The filter assembly differential pressure values provided for sizing differ for each media code, and assume 32 cSt (150 SUS) viscosity and 0.86 fluid specific gravity. Use the following steps to calculate clean element assembly pressure drop.

## Calculate ΔP coefficient for actual viscosity

#### Using Saybolt Universal Seconds (SUS)



Calculate actual clean filter assembly  $\Delta P$  at both operating and cold start viscosity

Actual Assembly Clean ΔP

Flow Rate X

ΔP Coefficient (from calculation above)

Assembly ΔP Factor (from sizing table)

Sizing recommendations to optimize performance and permit future flexibility

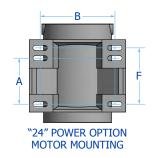
- To avoid or minimize bypass during cold start the actual assembly clean  $\Delta P$  calculation should be repeated for start-up conditions if cold starts are frequent.
- Actual assembly clean ΔP should not exceed 10% of bypass ΔP gauge/indicator set point at normal operating viscosity.
- If suitable assembly size is approaching the upper limit of the recommended flow rate at the
  desired degree of filtration consider increasing the assembly to the next larger size if a finer
  degree of filtration might be preferred in the future. This practice allows the future flexibility
  to enhance fluid cleanliness without compromising clean ΔP or filter element life.
- Once a suitable filter assembly size is determined consider increasing the assembly to the next larger size to optimize filter element life and avoid bypass during cold start.
- When using water glycol or other specified synthetics we recommend increasing the filter assembly by 1~2 sizes.


## COF Filter Sizing Guidelines

ΔP Factors <sup>1</sup>	Series	Length	Units	Media						
				1M	3M	6M	10/12M	16M	25M	**W
	HP482RN	L11	psid/gpm	0.187	0.115	0.075	0.047	0.040	0.030	0.006
			bard/lpm	0.013	0.008	0.005	0.003	0.003	0.002	0.000
				1A	3A	6A	10/12A	16A	25A	VTM710
			psid/gpm	0.225	0.138	0.090	0.057	0.048	0.036	0.345
			bard/lpm	0.015	0.009	0.006	0.004	0.003	0.003	0.024

 $<sup>^{1}</sup>$ Max flow rates and  $\Delta P$  factors assume  $\upsilon$  = 150 SUS, 32 cSt. See filter assembly sizing guideline for viscosity conversion formula.

Dimensions Table							
Length	Α	В	С	D	E	F	
12	3.00 in 76.2 mm	4.88 in 124.0 mm		20.76 in 527.3 mm	<b>0.35 in</b> 8.9 mm	-	
24	3.00 in 76.2 mm		3.58 in 90.8 mm	20.31 in 516.0 mm	0.34 in 8.6 mm	<b>3.67 in</b> 93.3 mm	
46	3.00 in 76.2 mm	4.88 in 124.0 mm	3.91 in 99.3 mm	20.28 in 515.2 mm	0.33 in 8.5 mm	-	





## COF Specifications

Width Height Length Weight Dimensions<sup>1</sup> 8.5" (22 cm) 27.75" (70 cm) 8" (20 cm) 35 lbs (16 kg) Without frame 58" (147 cm) 24" (61 cm) 21" (53 cm) 112 lbs (51 kg) With frame Inlet Outlet Connections 3/4" female SAE-ORB ½" female SAE-ORB 3/4" x 8 ft (2.4 m) suction female JIC or BSPP swivel ½" x 8 ft (2.4 m) discharge female JIC or BSPP swivel **Fluid Temperature Ambient Temperature** Operating 30°F to 225°F -4°F to 104°F **Temperature** (0°C to 105°C) (-20C to 40C) 35 psi (2.4 bar). ΔP Indicator Trigger Filter Assembly 50 psid (3.4 bard). Bypass Motor Filter Assembly Wands **Element End Caps** Pump Materials of Steel cover Aluminum body Aluminum bowl Reinforced synthetic Stainless steel Nylon glass filled Construction 1/2 HP, 1P, 115/208-230 V ac, 60Hz, with on/off switch, 6 foot cord, and NEMA 5-15 plug Power 1/2 HP, 1P, 60Hz and 50Hz Options 1/2 HP, 3P 208-230/460 V ac, 60Hz Contact factory for 1/2 HP, 3P 190/380 V ac, 50Hz options not listed 1/2 HP, 24 V dc, 20 A, Electric Motor Custom designed positive displacement gerotor pump with internal relief valve. Pump VTM Media G8 Dualglass, our latest generation G8 Dualglass high performance  $\beta3_{rcl} \ge 4000 \text{ particulate, insoluble}$ Description of DFE rated, high performance media combined with water oxidation by-product and glass media for all hydraulic & removal scrim.  $\beta x_{rd} \ge 4000$ water removal media lubrication fluids.  $\beta x_{rc1}$  ≥ 4000 To determine replacement elements, use corresponding codes from your equipment part number: Replacement Model **Filter Element Part Number** Example **Flements** COF15 HP482RNL11 - [Media Selection Code] [Seal Code] HP482RNL11-3MB **Viscosity** Maximum viscosity based on dedicated COF installations with positive inlet flooded suction. Contact factory for portable COF maximum recommended viscosity with hoses and wands.

Petroleum and mineral based fluids (standard). For polyol ester, phosphate ester, and other specified synthetic fluids use

<sup>1</sup>Dimensions are approximations taken from base model and will vary according to options chosen.

fluorocarbon seal option or contact factory.



Fluid

Compatibility











## COF Part Number Builder

Indicator

**COF** 

Connection

**Options** 

Power Options Hose

Model	Filte	er Rate 1.5 gpm (5.7 lpm)	Filter Elements HP482RNL11-***			
		65 (61 15)				
 Power	11	1/2 HP, Single Phase, 115 V Ac, 50 Hz,	Electric Motor With ON/OFF Switch, 6 Foot Cord, And No Plug			
Options	12	1/2 HP, 1P, 115/208-230 V ac, 60Hz an	d 50Hz, with on/off switch, 6 foot cord, and NEMA 5-15 plug			
Contact factory for options not listed	21	1/2 HP, Single Phase, 208-230 V Ac, 50 Hz, Electric Motor With ON/OFF Switch, 6 Foot Cor				
	22	1/2 HP, Single Phase, 208-230 V Ac, 60	Hz, Electric Motor With ON/OFF Switch, 6 Foot Cord, And No Plug			
	23	1/2 HP, 3 Phase 208-230 V Ac, 60 Hz, E	lectric Motor			
	24	1/2 HP, 24 V dc, 20 A, Electric Motor				
	40	1/2 HP, 3 Phase 380-400 V Ac, 50 Hz, E	lectric Motor			
	46	1/2 HP, 3P 208-230/460 V ac, 60Hz 1/2 HP, 3P 190/380 V ac, 50Hz				
Hose	G	8 foot hoses, female BSP swivel hose	ends			

Special Options

ΔP Indicator	Ind	licator Options	Thermal Lockout	Surge Control	Reset
	D	Visual / Electrical (DIN 43650)	No	No	Auto
	S	Visual / Electrical (DIN 43650)	Yes	Yes	Manual
	V	Visual	No	No	Auto
	X	No indicator (port plugged)	_	_	_

	Ϋ́Υ	No indicator (port plugged) Visual	Yes	Yes	– Manual
Special	С	CE marked for machinery safety directive 2006/42/EC			

	,	W	Stainless Steel wands			

CUL and/or CSA marked starter enclosure for Canada

8 foot hoses, female JIC swivel hose ends

Portable cart frame

**E-WS** EPR seals + stainless steel support mesh

Media	G8 Dualglass	G8 Dualglass + water removal	VTM
Selection	<b>1M</b> $\beta 3_{\text{rd}} \ge 4000$	<b>3A</b> $\beta 4_{\text{reg}} \ge 4000$	<b>VTM710</b> $\beta 3_{rcl} = 4000 \text{ particulate},$
Selection	<b>3M</b> $\beta 4_{10}^{10} \ge 4000$	<b>6A</b> $\beta 6_{10}^{10} \ge 4000$	insoluble oxidation
	<b>6M</b> $\beta 6_{10}^{10} \ge 4000$	<b>10A</b> $\beta 1 \frac{1}{1} \le 4000$	by-product and water
	<b>10M</b> $\beta 11_{\text{rcl}}^{3} \ge 4000$	<b>16A</b> $\beta 16_{rc1}^{rc2} \ge 4000$	removal media
	<b>16M</b> $\beta 16_{\text{rcl}}^{\text{16}} \ge 4000$	<b>25A</b> $\beta 22_{\text{rcl}}^{\text{rel}} \ge 4000$	
	<b>25M</b> B22 > 4000	f-1	

Seals	В	Nitrile (Buna)		
Seais				
	V	Fluorocarbon		

For all up to date option details and compatibilites, please reference our Contamination Solutions Price List or contact customer service.







## Filtration starts with the filter.

Lower ISO Codes: Lower Total Cost of Ownership Hy-Pro filter elements deliver lower operating ISO Codes so you know your fluids are always clean, meaning lower total cost of ownership and reducing element consumption, downtime, repairs, and efficiency losses.

**DFE Rated Filter Elements** DFE is Hy-Pro's proprietary testing process which extends ISO 16889 Multi Pass testing to include real world, dynamic conditions and ensures that our filter elements excel in your most demanding hydraulic and lube applications.

**Upgrade Your Filtration** Keeping fluids clean results in big reliability gains and upgrading to Hy-Pro filter elements is the first step to clean oil and improved efficiency.

Advanced Media Options DFE glass media maintaining efficiency to  $\beta3_{rd} > 4000$ , Dualglass + water removal media to remove free and emulsified water, stainless wire mesh for coarse filtration applications, and Dynafuzz stainless fiber media for EHC and aerospace applications.

**Delivery in days, not weeks** From a massive inventory of ready-toship filter elements to flexible manufacturing processes, Hy-Pro is equipped for incredibly fast response time to ensure you get your filter elements and protect your uptime.

**More than just filtration** Purchasing Hy-Pro filter elements means you not only get the best filters, you also get the unrivaled support, training, knowledge and expertise of the Hy-Pro team working shoulder-to-shoulder with you to eliminate fluid contamination.





#### Want to find out more? Get in touch.

hyprofiltration.com info@hyprofiltration.com +1 317 849 3535

